ZANEEN_®

MAGIQ 4 CELL RECESSED

A35142-

/.00112					
base number	Color	Finishes	Reflector	Finish	_
	Temperature	(Diamond)	Options	Options	

1. To build a product code in our configurator select the specify button on the base model # product page

2. To build a manual product code on this datasheet choose from the options listed below in blue font and add the suffix to the base model #

GENERAL

Series: Magiq	
Subseries: Magiq	4 Cell
Brand: Prolicht	
Division: Archited	ctural
Mounting Type: F	Recessed
Mounting Location	on: Ceiling
Subcategory: Do	wnlight
PHYSICAL	
Shape: Rectangle	e
Length (mm): 145	5
Length (in): 5 11/16	
Width (mm): 45	
Width (in): 1 ³ / ₄	
Height (mm): 64	
Height (in): 2 ¹ / ₂	
0	s (mm): 10 / 12.5 / 15 / 25 / 30
	s (in): 3/8 or 1/2 or 9/16 or 1 or 1 3/16
Min. Recessing D	epth (mm): 100
Min. Recessing D	epth (in): 3 ¹⁵ / ₁₆
Light Distribution	n: Downlight
Weight (kg): 0.26	5
Weight (lbs): 0.58	3
MIC / FTG / MYG /	SR / BKV / CWI / CRY / HAB / LAG / UFT / ITA / RUA / RUR / / TWT / LOD / PUS / FRO / FUP / KIA / POP / BLS / SPG / I / CHC / COM / ABZ / JAG / OBR / MOS / ROR
Holder Finish: WI	
	Aluminum Die Cast
Cut-out Measure	ments: 138mm / 5 7/16" x 38mm / 1 1/2"
ELECTRICAL	
Lamp Type: LED	(Zhaga Standard)
Input Wattage (W	
Total Output Wat	ttage (W): 13.3
Dimming: Tri-Mo and 0-10V Dimmi	de (Non-Dimming and Phase Dimming (120Vac only) ing)
Driver Included: I	No
Driver Location: I	Remote
Driver Type: Cons	stant Current - Universal
Driver Class: Clas	is 2
Input Voltage (V)	: 120 - 277
Constant Current	t (MA): 1050
Upon Request: Lu	utron

LED

Number of LEDs: 4	
Color Temperature (°K): 2700 / 3000 / 3500 / 4000	
Max. Delivered Lumen (lm): Max 781 / 843 / 860 / 878	
Nominal Lumen (lm): 880 / 954 / 970 / 990	
CRI: >90 CRI	
Lamp Life (hrs): 50000	
OPTICAL	
Reflector°: 8 / 14 / 34	

RATINGS AND CERTIFICATIONS

Certified By: CSA Certified to UL and CSA Standards IP rating: IP20

Zaneen Group Inc. © 2024, T 1800-388-3382, F 416-247-9319, www.zaneen.com

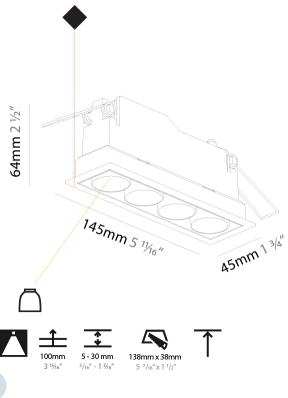
Available for International specifications by adding 'INT' at the end of the existing Model #. For assistance on 'custom' specifications, contact zteam@zaneen.com.

In a constant effort to supply the best product, we reserve the right to change specifications or materials without notice. The most recent specification sheets are found at zaneen.com

Д

PROJECT		
ТҮРЕ		
SPECIFIER		
QUANTITY		
DATE		



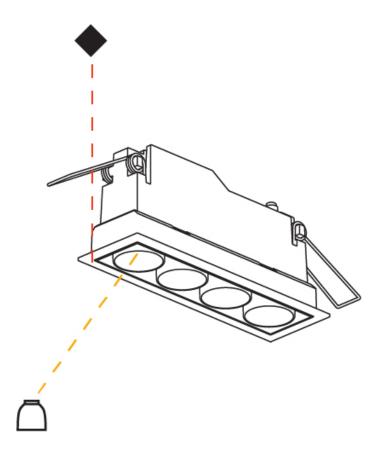


ZANEEN.

MAGIQ 4 CELL RECESSED

A35142-

PROJECT			
ТҮРЕ			
SPECIFIER			
QUANTITY			
DATE			



Zaneen Group Inc. © 2024, T 1800-388-3382, F 416-247-9319, www.zaneen.com

Available for International specifications by adding 'INT' at the end of the existing Model #. For assistance on 'custom' specifications, contact zteam@zaneen.com.

ZANEEN_®

MAGIQ 4 CELL TRIMLESS

A35498-

base number Color Finish Reflector Temperature Options Options

1. To build a product code in our configurator select the specify button on the base model # product page

2. To build a manual product code on this datasheet choose from the options listed below in blue font and add the suffix to the base model #

GENERAL

Subseries: Magiq 4 CellBrand: ProlichtDivision: ArchitecturalMounting Type: TrimlessMounting Location: CeilingSubcategory: DownlightPHYSICALShape: RectangleLength (mm): 135Length (in): $5 \frac{5}{16}$ Width (mm): 35Width (in): 1 $\frac{3}{6}$ Height (in): 2 $\frac{9}{16}$ Ceiling Thickness (mm): 12.5Ceiling Thickness (in): 1/2Min. Recessing Depth (inn): 3 $\frac{15}{16}$ Light Distribution: DownlightWeight (kg): 0.403Weight (kg): 0.89Fixture Finish: BLK / WHIFixture Material: Aluminum Die CastCut-out Measurements: 142mm / 5 9/16" x 42mm / 1 5/8"Upon Request: Unique Ceiling ThicknessELECTRICAL
Division: ArchitecturalMounting Type: TrimlessMounting Location: CeilingSubcategory: DownlightPHYSICALShape: RectangleLength (mm): 135Length (in): 5 $\frac{3}{16}$ Width (mm): 35Width (in): 1 $\frac{3}{6}$ Height (in): 2 $\frac{3}{16}$ Ceiling Thickness (mm): 12.5Ceiling Thickness (in): 1/2Min. Recessing Depth (mm): 100Min. Recessing Depth (in): 3 $\frac{15}{16}$ Light Distribution: DownlightWeight (kg): 0.403Weight (kg): 0.89Fixture Finish: BLK / WHIFixture Material: Aluminum Die CastCut-out Measurements: 142mm / 5 9/16" x 42mm / 1 5/8"Upon Request: Unique Ceiling ThicknessELECTRICAL
Mounting Type: TrimlessMounting Location: CeilingSubcategory: DownlightPHYSICALShape: RectangleLength (mm): 135Length (in): 5 $\frac{5}{16}$ Width (mm): 35Width (in): 1 $\frac{3}{6}$ Height (in): 2 $\frac{9}{16}$ Ceiling Thickness (mm): 12.5Ceiling Thickness (in): 1/2Min. Recessing Depth (im): 3 $\frac{15}{16}$ Light Distribution: DownlightWeight (kg): 0.403Weight (kg): 0.89Fixture Finish: BLK / WHIFixture Material: Aluminum Die CastCut-out Measurements: 142mm / 5 9/16" x 42mm / 1 5/8"Upon Request: Unique Ceiling ThicknessELECTRICAL
Mounting Location: CeilingSubcategory: DownlightPHYSICALShape: RectangleLength (im): 135Length (in): 5 $\frac{5}{16}$ Width (mm): 35Width (in): 1 $\frac{3}{4}$ Height (in): 2 $\frac{9}{16}$ Ceiling Thickness (mm): 12.5Ceiling Thickness (in): 1/2Min. Recessing Depth (mm): 100Min. Recessing Depth (in): 3 $\frac{15}{16}$ Light Distribution: DownlightWeight (kg): 0.403Weight (kg): 0.89Fixture Finish: BLK / WHIFixture Material: Aluminum Die CastCut-out Measurements: 142mm / 5 9/16" x 42mm / 1 5/8"Upon Request: Unique Ceiling ThicknessELECTRICAL
Subcategory: DownlightPHYSICALShape: RectangleLength (mm): 135Length (in): $5 \frac{5}{1_{16}}$ Width (mm): 35Width (in): $1 \frac{3}{6}$ Height (mm): 65Height (in): $2 \frac{9}{1_{16}}$ Ceiling Thickness (mm): 12.5Ceiling Thickness (in): $1/2$ Min. Recessing Depth (mm): 100Min. Recessing Depth (in): $3 \frac{15}{1_{16}}$ Light Distribution: DownlightWeight (kg): 0.403Weight (kg): 0.89Fixture Finish: BLK / WHIFixture Material: Aluminum Die CastCut-out Measurements: $142mm / 5 9/16" x 42mm / 15/8"$ Upon Request: Unique Ceiling ThicknessELECTRICAL
PHYSICALShape: RectangleLength (mm): 135Length (in): $5 \frac{5}{1_{16}}$ Width (mm): 35Width (in): $1 \frac{3}{4}$ Height (mm): 65Height (in): $2 \frac{9}{1_{16}}$ Ceiling Thickness (mm): 12.5Ceiling Thickness (in): $1/2$ Min. Recessing Depth (mm): 100Min. Recessing Depth (in): $3 \frac{15}{1_{16}}$ Light Distribution: DownlightWeight (kg): 0.403Weight (kg): 0.89Fixture Finish: BLK / WHIFixture Material: Aluminum Die CastCut-out Measurements: $142mm / 5 9/16" x 42mm / 15/8"$ Upon Request: Unique Ceiling ThicknessELECTRICAL
Shape: Rectangle Length (mm): 135 Length (in): $5^{\frac{5}{16}}$ Width (mm): 35 Width (in): $1^{\frac{3}{6}}$ Height (mm): 65 Height (in): $2^{\frac{9}{16}}$ Ceiling Thickness (mm): 12.5 Ceiling Thickness (in): $1/2$ Min. Recessing Depth (mm): 100 Min. Recessing Depth (in): $3^{\frac{15}{16}}$ Light Distribution: Downlight Weight (kg): 0.403 Weight (lbs): 0.89 Fixture Finish: BLK / WHI Fixture Material: Aluminum Die Cast Cut-out Measurements: 142mm / 5 9/16" x 42mm / 15/8" Upon Request: Unique Ceiling Thickness ELECTRICAL
Length (mm): 135Length (in): 5 $\frac{5}{1_{16}}$ Width (mm): 35Width (in): 1 $\frac{3}{5}$ Height (mm): 65Height (in): 2 $\frac{5}{1_{16}}$ Ceiling Thickness (mm): 12.5Ceiling Thickness (in): 1/2Min. Recessing Depth (mm): 100Min. Recessing Depth (in): 3 $\frac{15}{16}$ Light Distribution: DownlightWeight (kg): 0.403Weight (lbs): 0.89Fixture Finish: BLK / WHIFixture Material: Aluminum Die CastCut-out Measurements: 142mm / 5 9/16" x 42mm / 1 5/8"Upon Request: Unique Ceiling ThicknessELECTRICAL
Length (in): 5 $\frac{5}{1_{16}}$ Width (mn): 35Width (in): 1 $\frac{3}{6}$ Height (mm): 65Height (in): 2 $\frac{7}{1_6}$ Ceiling Thickness (mm): 12.5Ceiling Thickness (in): 1/2Min. Recessing Depth (mm): 100Min. Recessing Depth (in): 3 $\frac{15}{1_{16}}$ Light Distribution: DownlightWeight (kg): 0.403Weight (lbs): 0.89Fixture Finish: BLK / WHIFixture Material: Aluminum Die CastCut-out Measurements: 142mm / 5 9/16" x 42mm / 1 5/8"Upon Request: Unique Ceiling ThicknessELECTRICAL
Width (mm): 35Width (im): 1 $\frac{3}{6}$ Height (mm): 65Height (in): 2 $\frac{9}{16}$ Ceiling Thickness (mm): 12.5Ceiling Thickness (in): 1/2Min. Recessing Depth (mm): 100Min. Recessing Depth (in): 3 $\frac{15}{16}$ Light Distribution: DownlightWeight (kg): 0.403Weight (kg): 0.89Fixture Finish: BLK / WHIFixture Material: Aluminum Die CastCut-out Measurements: 142mm / 5 9/16" x 42mm / 1 5/8"Upon Request: Unique Ceiling ThicknessELECTRICAL
Width (in): 1 $\frac{3}{4}$ Height (in): 2 $\frac{3}{4}$ Height (in): 2 $\frac{3}{46}$ Ceiling Thickness (mn): 12.5Ceiling Thickness (in): 1/2Min. Recessing Depth (mn): 100Min. Recessing Depth (in): 3 $\frac{15}{46}$ Light Distribution: DownlightWeight (kg): 0.403Weight (kg): 0.89Fixture Finish: BLK / WHIFixture Material: Aluminum Die CastCut-out Measurements: 142mm / 5 9/16" x 42mm / 1 5/8"Upon Request: Unique Ceiling ThicknessELECTRICAL
Height (mm): 65Height (in): 2 $\frac{9}{46}$ Ceiling Thickness (mm): 12.5Ceiling Thickness (in): 1/2Min. Recessing Depth (mm): 100Min. Recessing Depth (in): 3 $\frac{15}{46}$ Light Distribution: DownlightWeight (kg): 0.403Weight (kg): 0.89Fixture Finish: BLK / WHIFixture Material: Aluminum Die CastCut-out Measurements: 142mm / 5 9/16" x 42mm / 1 5/8"Upon Request: Unique Ceiling ThicknessELECTRICAL
Height (in): 2 % ₁₆ Ceiling Thickness (mm): 12.5 Ceiling Thickness (in): 1/2 Min. Recessing Depth (mm): 100 Min. Recessing Depth (in): 3 ¹⁵ / ₁₆ Light Distribution: Downlight Weight (kg): 0.403 Weight (lbs): 0.89 Fixture Finish: BLK / WHI Fixture Material: Aluminum Die Cast Cut-out Measurements: 142mm / 5 9/16" x 42mm / 1 5/8" Upon Request: Unique Ceiling Thickness ELECTRICAL
Ceiling Thickness (mm): 12.5 Ceiling Thickness (in): 1/2 Min. Recessing Depth (mm): 100 Min. Recessing Depth (in): 3 ¹⁵ / ₁₆ Light Distribution: Downlight Weight (kg): 0.403 Weight (kg): 0.89 Fixture Finish: BLK / WHI Fixture Material: Aluminum Die Cast Cut-out Measurements: 142mm / 5 9/16" x 42mm / 1 5/8" Upon Request: Unique Ceiling Thickness ELECTRICAL
Ceiling Thickness (in): 1/2 Min. Recessing Depth (mm): 100 Min. Recessing Depth (in): 3 ¹⁵ / ₁₆ Light Distribution: Downlight Weight (kg): 0.403 Weight (ls): 0.89 Fixture Finish: BLK / WHI Fixture Material: Aluminum Die Cast Cut-out Measurements: 142mm / 5 9/16" x 42mm / 1 5/8" Upon Request: Unique Ceiling Thickness ELECTRICAL
Min. Recessing Depth (mm): 100 Min. Recessing Depth (in): 3 ¹⁵ / ₁₆ Light Distribution: Downlight Weight (kg): 0.403 Weight (ls): 0.89 Fixture Finish: BLK / WHI Fixture Material: Aluminum Die Cast Cut-out Measurements: 142mm / 5 9/16" x 42mm / 1 5/8" Upon Request: Unique Ceiling Thickness ELECTRICAL
Min. Recessing Depth (in): 3 ¹⁵ / ₁₆ Light Distribution: Downlight Weight (kg): 0.403 Weight (lbs): 0.89 Fixture Finish: BLK / WHI Fixture Material: Aluminum Die Cast Cut-out Measurements: 142mm / 5 9/16" x 42mm / 1 5/8" Upon Request: Unique Ceiling Thickness ELECTRICAL
Light Distribution: Downlight Weight (kg): 0.403 Weight (lbs): 0.89 Fixture Finish: BLK / WHI Fixture Material: Aluminum Die Cast Cut-out Measurements: 142mm / 5 9/16" x 42mm / 1 5/8" Upon Request: Unique Ceiling Thickness ELECTRICAL
Weight (kg): 0.403 Weight (lbs): 0.89 Fixture Finish: BLK / WHI Fixture Material: Aluminum Die Cast Cut-out Measurements: 142mm / 5 9/16" x 42mm / 15/8" Upon Request: Unique Ceiling Thickness ELECTRICAL
Weight (lbs): 0.89 Fixture Finish: BLK / WHI Fixture Material: Aluminum Die Cast Cut-out Measurements: 142mm / 5 9/16" x 42mm / 1 5/8" Upon Request: Unique Ceiling Thickness ELECTRICAL
Fixture Finish: BLK / WHI Fixture Material: Aluminum Die Cast Cut-out Measurements: 142mm / 5 9/16" x 42mm / 1 5/8" Upon Request: Unique Ceiling Thickness ELECTRICAL
Fixture Material: Aluminum Die Cast Cut-out Measurements: 142mm / 5 9/16" x 42mm / 1 5/8" Upon Request: Unique Ceiling Thickness ELECTRICAL
Cut-out Measurements: 142mm / 5 9/16" x 42mm / 1 5/8" Upon Request: Unique Ceiling Thickness ELECTRICAL
Upon Request: Unique Ceiling Thickness ELECTRICAL
ELECTRICAL
Lamp Type: LED (Zhaga Standard)
Input Wattage (W): 14.3
Total Output Wattage (W): 13.3
Dimming: Tri-Mode (Non-Dimming and Phase Dimming (120Vac only) and 0-10V Dimming)

and 0-10V Dimming)
Driver Included: No
Driver Location: Recessed Housing
Driver Type: Constant Current - Universal
Driver Class: Class 2
Housing: See components
Input Voltage (V): 120 - 277
Constant Current (MA): 1050

LED

Number of LEDs: 4
Color Temperature (°K): 2700 / 3000 / 3500 / 4000
Max. Delivered Lumen (lm): 750 / 850 / 862 / 880
CRI: >90 CRI
Lamp Life (hrs): 50000
Upon Request: Special Color Temperature
OPTICAL
Reflector°: 8 / 18 / 34
Upon Request: Special Beam Angles

RATINGS AND CERTIFICATIONS


Certified By: CSA Certified to UL and CSA Standards IP rating: IP20

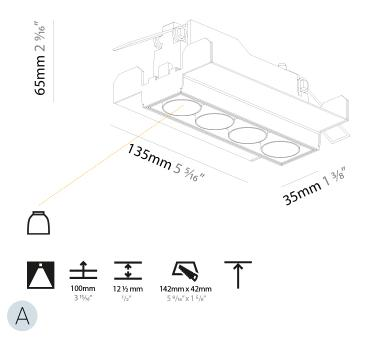
Zaneen Group Inc. © 2024, T 1800-388-3382, F 416-247-9319, www.zaneen.com

Available for International specifications by adding 'INT' at the end of the existing Model #. For assistance on 'custom' specifications, contact zteam@zaneen.com.

In a constant effort to supply the best product, we reserve the right to change specifications or materials without notice. The most recent specification sheets are found at zaneen.com

PROJECT	
ТҮРЕ	
SPECIFIER	
QUANTITY	
DATE	





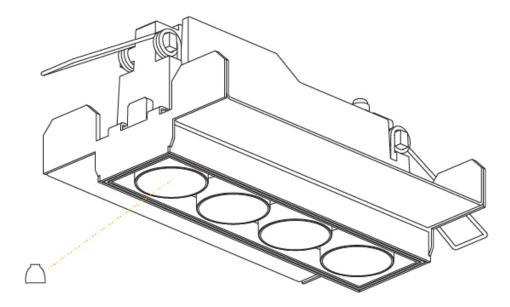
ZANEEN.

MAGIQ 4 CELL TRIMLESS

A35498-

PROJECT

PROJECT
ТҮРЕ
SPECIFIER
QUANTITY
DATE



Zaneen Group Inc. © 2024, T 1800-388-3382, F 416-247-9319, www.zaneen.com

Available for International specifications by adding 'INT' at the end of the existing Model #. For assistance on 'custom' specifications, contact zteam@zaneen.com. In a constant effort to supply the best product, we reserve the right to change specifications or materials without notice. The most recent specification sheets are found at zaneen.com

Д

Page 4/6



MAGIQ

Fixture Finish

PROJECT	

TYPE			
SPECIFIER			
QUANTITY			
DATE			

Sparkling Silver - 01 (SSR)	Black Velvet - 02 (BKV)	Crystal White - 03 (CWI)	Creamy - 04 (CRY)	Hampton Bay - 05 (HAB)	Lagoon - 06 (LAG)
Urban Forest - 07 (UFT)	In the Army - 08 (ITA)	Rusty Angel - 09 (RUA)	Rusty Rush - 10 (RUR)	Milk and Chocolate - 11 (MIC)	Fade to Gray - 12 (FTG)
Mysterious Gray - 13 (MYG)	Twilight - 14 (TWT)	Lost Dream - 15 (LOD)	Purple Sky - 16 (PUS)	Fresh Oh - 17 (FRO)	Funky P 18 (FUP)
Kissing Aphrodite - 19 (KIA)	Poseidon's Paradise - 20 (POP)	Blue Sky - 21 (BLS)	Spring Green - 22 (SPG)	Mellow Yellow - 23 (MEY)	Golden Heart - 24 (GOH)
Gun Metal - 25 (GUM)	Champagne Cream - 26 (CHC)	Copper Mine - 27 (COM)	Ancient Bronze - 28 (ABZ)	Jazz Gold - 29 (JAG)	Olive Breeze - 30 (OBR)
Moonlight Silver - 31 (MOS)	Rosewood Red - 32 (ROR)	Black - BLK (BLK)	White - WHI (WHI)		

Holder Finish

White - WHI (WHI)



Digital: Not all screens are calibrated the same, and therefore, colors will appear differently between screens. Physical: When texture is involved, there will be variations in color, character and tone within a product series and between product families.

Gun Metal: No Gun Metal finish is alike. It combines a mixture of transparent and black color particles which ensures a highly individual effect and no luminaire being identical. Champagne Cream, Copper Mine, Ancient Bronze + Jazz Gold: These finishes have slight fading from specific powder coating production. Each luminaire will slightly vary.

Available for International specifications by adding 'INT' at the end of the existing Model #. For assistance on 'custom' specifications, contact zteam@zaneen.com.

ZANEEN.

MAGIQ

PROJECT

TYPE

SPECIFIER QUANTITY

DATE

LEGEND

					1
↓	_ floor-mounted		pivotable	\circledast	special LED (upon request) RGB, RGBW, tunable, gold+, meat+, art+, fashion+
$\overline{}$	wall and ceiling: recessed and surface mounted	C	rotating	0	warm dim / natural dimming LED
\uparrow	ceiling-mounted and wall-mounted	Œ	illuminate tilted	Ø	rechargeable battery powered
\rightarrow	wall-mounted	T	color of suspension cable	1111 1100	fixture with natural vivid LED (upon request)
Y	omni-directional light distribution		length of suspension cable	CRI	color rendering index
	direct light distribution	Δ	reflector degree selection	°K	color temperature
X	direct/indirect light distribution	s s	super spot	LM	lumen (luminous flux)
Y	indirect light distribution	*	lens		efficacy (lumens per watt)
	asymmetric light distribution	Ð	lens pack	UGR	Unified Glare Rating (UGR) range from 5-40
Ä	aura light distribution	0	shine ring	318	marine grade (AISI 316 stainless steel)
R	round wall or ceiling cut-out	\odot	integrated shine ring with diffuser	٢	walk on
5	square wall or ceiling cut-out	Ū.	free individual colors 01-29		drive on
d	the supplied jig specifies the cutout dimensions	ů).	individual colors: 00 (free of charge), 01-25 (extra charge)	OSC	
(++)	minimum distance (meters) lamp - object	۲	luminaire part to be colored (F1)	Ġ	Americans with Disabilities Act (less than 4" off the wall located between 27"-84" from floor)
£	recessed depth		luminaire part to be colored (F2)		lamp protected against explosion
[↓	ceiling thickness in mm		luminaire part to be colored (F3)		blown glass using traditional methods by master glass blower
	ceiling thickness selection		luminaire part to be colored (F4)	(ه)	acoustic material
	dimmable DP (phase), DV (0-10V), DD (dali), DS (step-dim)		luminaire part to be colored (F5)		protection class I, protection insulation
6	included or excluded LED driver/transformer/ control gear		color of 3-circuit adaptor		protection class II, protection insulation
У	separately switchable	\odot	indirect diffuser		ETL Certified to UL and CSA Standards
シリ	sensor	D	direct diffuser	c (U) us	UL Certified to UL and CSA Standards
	remote control	$\boldsymbol{\Theta}$	ball-proof (upon request)	S .	CSA Certified to UL and CSA Standards
2	available upon request	U	accessory	(\mathbb{Z})	Certified for North American Standards

IP RATING

IP20	protected against ingress of solid bodies greater than 12.5mm (finger)
IP33	protected against ingress of solid bodies greater than 2.5mm protected against sprays of water up to 60 degrees from the vertical (rain)
IP40	protected against ingress of solid bodies greater than 1mm (wire) no protection against the ingress of moisture
IP43	protected against ingress of solid bodies greater than 1mm (wire) protected against sprays of water up to 60 degrees from the vertical (rain)
IP44	protected against ingress of solid bodies greater than 1mm (wire) protected against water splashed from all directions
IP54	protected against limited ingress of dust (wet rooms/covered outdoor areas) protected against water splashed from all directions
IP65	protected against ingress of dust protected against jets of water
IP66	protected against ingress of dust protected against powerful jets of water or heavy seas
IP67	protected against ingress of dust protected against immersion of water between 15cm - 1m for 30 minutes
IP68	protected against ingress of dust protected against immersion of water under pressure for long periods

IK RATING

КО1	protected against 0.14 joules impact (equivalent to 0.25kg mass dropped from 56mm above the surface)
IK02	protected against 0.2 joules impact (equivalent to 0.25kg mass dropped from 80mm above the surface)
КОЗ	protected against 0.35 joules impact (equivalent to 0.25kg mass dropped from 140mm above the surface)
IK04	protected against 0.5 joules impact (equivalent to 0.25kg mass dropped from 200mm above the surface)
КО5	protected against 0.7 joules impact (equivalent to 0.25kg mass dropped from 280mm above the surface)
КОб	protected against 1 joules impact (equivalent to 0.25kg mass dropped from 400mm above the surface)
IK07	protected against 2 joules impact (equivalent to 0.5kg mass dropped from 400mm above the surface)
КОВ	protected against 5 joules impact (equivalent to 1.7kg mass dropped from 300mm above the surface)
1609	protected against 10 joules impact (equivalent to 5.0kg mass dropped from 200mm above the surface)
К10	protected against 20 joules impact (equivalent to 5.0kg mass dropped from 400mm above the surface)